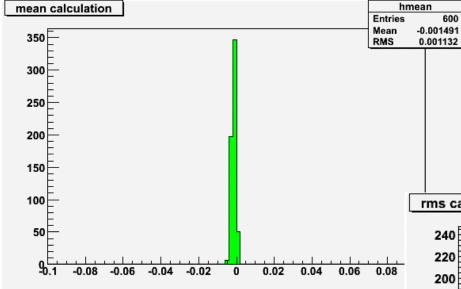
PHOTOELECTRONS NUMBER AND CROSS-TALK

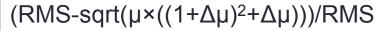
Analytical approach of JLAB's cross-talk model.

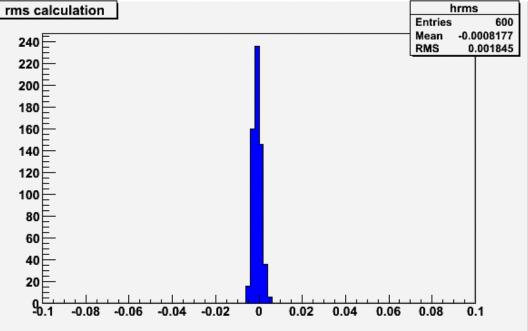
Orlando Soto and Sergey Kuleshov 27 March 2012 The convolution of two Poisson distributions was simulated for μ =0.5-10. and $\Delta\mu$ =0.01-0.3. The relative difference for calculations and simulations is represented here.

 $(Mean-(\mu \times (1+\Delta \mu)))/Mean$



For 600 combinations of μ and $\Delta\mu$ the convolution was generated and Mean and RMS were taken from histograms. Difference between the formulas and values Mean and RMS from histograms could be explained as the binning effect. So: Mean= μ (1+ $\Delta\mu$) RMS=sqrt(μ ×((1+ $\Delta\mu$)²+ $\Delta\mu$))





Generating function.

- $G(u) = \sum_{n=0}^{\infty} u^n \times \sum_{i=0}^{n} (exp(-(\mu+i\Delta\mu)) \times \mu^i \times (i\Delta\mu)^{n-i})/i!(n-i)!$ After summing $G(u) = e^{-\mu} \times exp(u \times e^{\Delta\mu \times (u-1)} \times \mu)$
- <n>=G(1)'= μ ×(1+ Δ μ)
- $D(n)=G(1)^{n}+G(1)^{2}-(G(1)^{2})^{2}=\mu\times((1+\Delta\mu)^{2}+\Delta\mu)^{2}$