

Preliminary energy resolution plots



University of Athens

February 23, 2017

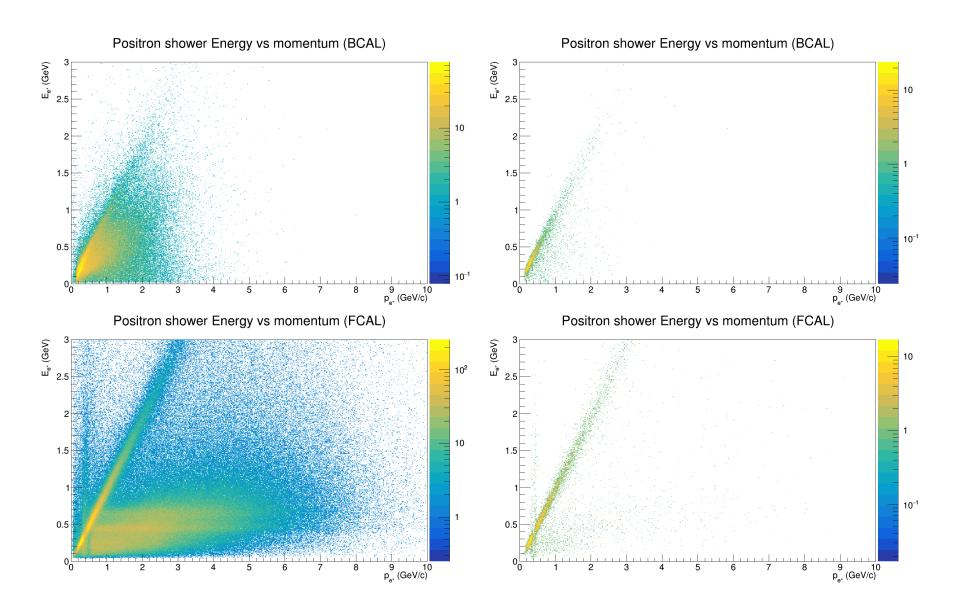
Comments

- Reminder: we want to extract the energy resolution using the π^0 Dalitz decay products
- We removed the E/p cuts in order to avoid biasing the following plots. Background is larger due to this
- We placed an additional cut in θ angles in order to exclude the FCAL hole and/or the beam contamination around it $(\theta_e > 2^\circ)$
- Definition of dE/E for electrons/positrons:

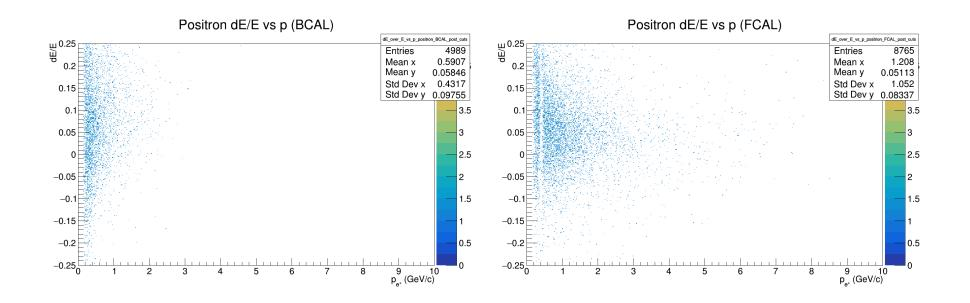
$$\frac{dE}{E} = \frac{p_e - E_e^{shower}}{p_e} \tag{1}$$

- The plots that follow are preliminary in the sense that further cut optimization is necessary, as well as better Monte Carlo studies of this channel
- We probably need more statistics for the Dalitz-determined energy resolution.

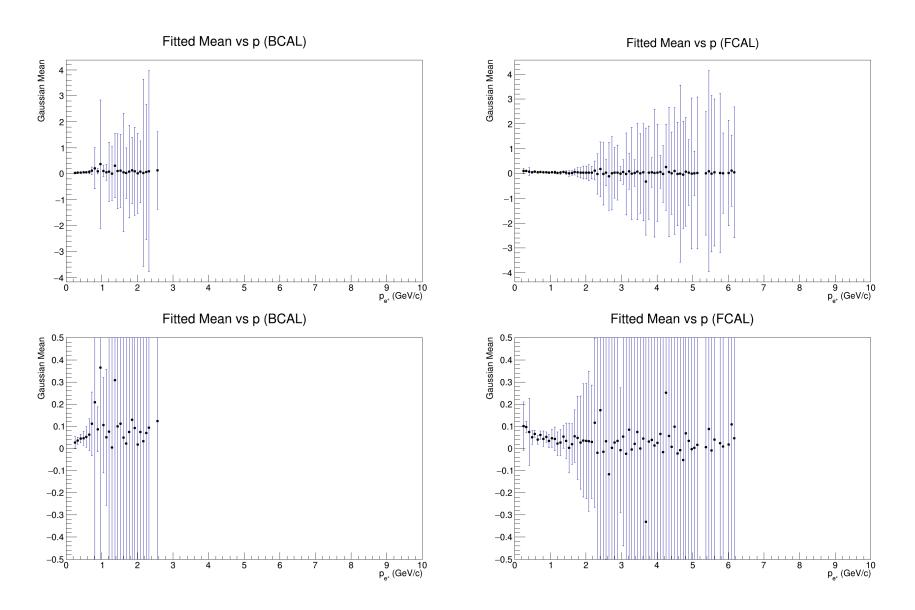
Positron E vs p in BCAL and FCAL (before and after the cuts)



Energy Resolution vs Momentum for positrons



Gaussian Mean vs Momentum for positrons



Gaussian Sigma vs Momentum for positrons

